Industrial Nature Limited t/a IndiNature

12 Clearburn Crescent Edinburgh Midlothian EH16 5ER

Tel: 01835 867070

e-mail: info@indinature.co website: www.indinature.co



Agrément Certificate 23/7060

Product Sheet 1 Issue 1

INDITHERM INSULATION

INDITHERM FOR TIMBER FRAME CONSTRUCTIONS

This Agrément Certificate Product Sheet⁽¹⁾ relates to IndiTherm for timber frame constructions, a hemp fibre insulation slab for use in external walls of new and existing domestic buildings, with height restrictions. The product may be installed between the inner leaf studs of conventional timber frame walls with a timber cladding or masonry outer leaf.

(1) Hereinafter referred to as 'Certificate'.

The assessment includes

Product factors:

- compliance with Building Regulations
- compliance with additional regulatory or nonregulatory information where applicable
- · evaluation against technical specifications
- assessment criteria and technical investigations
- uses and design considerations

Process factors:

- compliance with Scheme requirements
- installation, delivery, handling and storage
- production and quality controls
- maintenance and repair

Ongoing contractual Scheme elements†:

- regular assessment of production
- formal 3-yearly review

KEY FACTORS ASSESSED

- Section 1. Mechanical resistance and stability
- Section 2. Safety in case of fire
- Section 3. Hygiene, health and the environment
- Section 4. Safety and accessibility in use
- Section 5. Protection against noise
- Section 6. Energy economy and heat retention
- Section 7. Sustainable use of natural resources
- Section 8. Durability

The BBA has awarded this Certificate to the company named above for the product described herein. This product has been assessed by the BBA as being fit for its intended use provided it is installed, used and maintained as set out in this Certificate.

On behalf of the British Board of Agrément

Date of issue: 21 December 2023

Hardy Giesler Chief Executive Officer

This BBA Agrément Certificate is issued under the BBA's Inspection Body accreditation to ISO/IEC 17020. Sections marked with † are not issued under accreditation.

The BBA is a UKAS accredited Inspection Body (No. 4345), Certification Body (No. 0113) and Testing Laboratory (No. 0357).

Readers MUST check that this is the latest issue of this Agrément Certificate by either referring to the BBA website or contacting the BBA directly.

The Certificate should be read in full as it may be misleading to read clauses in isolation.

Any photographs are for illustrative purposes only, do not constitute advice and should not be relied upon.

British Board of Agrément

1st Floor, Building 3, Hatters Lane
Croxley Park, Watford
Herts WD18 8YG

Coulty Park, Watford
Entry WD18 8YG

Entry WD18 8YG

Coulty Park, Watford

Entry WD18 8YG

Coulty Park, Watford

Entry WD18 8YG

BBA 23/7060 PS1 Issue 1 Page 1 of 14

SUMMARY OF ASSESSMENT AND COMPLIANCE

This section provides a summary of the assessment conclusions; readers should refer to the later sections of this Certificate for information about the assessments carried out.

Compliance with Regulations

Having assessed the key factors, the opinion of the BBA is that IndiTherm for timber frame constructions, if installed, used and maintained in accordance with this Certificate, can satisfy or contribute to satisfying the relevant requirements of the following Building Regulations:



The Building Regulations 2010 (England and Wales) (as amended)

Requirement: B3(4) Internal fire spread (structure)

Comment: The product can contribute to satisfying this Requirement. See section 2 of this

Certificate.

Requirement: B4(1) External fire spread

Comment: The product is restricted by this Requirement in some cases. See section 2 of this

Certificate.

Requirement: C2(c) Resistance to moisture

Comment: The product can contribute to satisfying this Requirement. See section 3 of this

Certificate.

Requirement: L1(a)(i) Conservation of fuel and power

Comment: The product can contribute to satisfying this Requirement; however, compensating

fabric measures may be required. See section 6 of this Certificate.

Regulation: 7(1) Materials and workmanship

Comment: The product is acceptable. See sections 8 and 9 of this Certificate.

Regulation: 7(2) Materials and workmanship

Comment: The product is restricted by this Regulation. See section 2 of this Certificate.

Regulation: 25B Nearly zero-energy requirements for new buildings

Regulation: 26 CO₂ emission rates for new buildings

Regulation: 26A Fabric energy efficiency rates for new dwellings (applicable to England only)

Regulation: 26A Primary energy rates for new buildings (applicable to Wales only)
Regulation: 26B Fabric performance values for new dwellings (applicable to Wales only)
Regulation: 26C Target primary energy rates for new buildings (applicable to England only)

Regulation: 26C Energy efficiency rating (applicable to Wales only)

Comment: The product can contribute to satisfying these Regulations; however, compensating

fabric/services measures may be required. See section 6 of this Certificate.

The Building (Scotland) Regulations 2004 (as amended)

Regulation: 8(1) Fitness and durability of materials and workmanship

Comment: The product is acceptable. See sections 8 and 9 of this Certificate.

Regulation: 8(3) Fitness and durability of materials and workmanship

Comment: The product is restricted by this Regulation. See section 2 of this Certificate.

BBA 23/7060 PS1 Issue 1 Page 2 of 14

Regulation: Standard:	9 2.4	Building standards – construction Cavities
Comment:		The product can contribute to satisfying this Standard in some cases, with reference to clauses $2.4.2^{(1)}$ and $2.4.4^{(1)}$. See section 2 of this Certificate.
Standard: Comment:	2.6	Spread to neighbouring buildings The product is restricted by this Standard in some cases, with reference to clause
		2.6.5 ⁽¹⁾ . See section 2 of this Certificate.
Standard: Comment:	3.15	Condensation The product can contribute to satisfying this Standard, with reference to clauses
		3.15.1 ⁽¹⁾ , 3.15.4 ⁽¹⁾ and 3.15.5 ⁽¹⁾ . See section 3 of this Certificate.
Standard:	6.1(b)(c)	Energy demand and carbon dioxide emissions
Comment:	(d)	The product can contribute to satisfying this Standard, with reference to clause 6.1.1 ⁽¹⁾ ; however, compensating fabric/services measures may be required. See
		section 6 of this Certificate.
Standard: Comment:	6.2	Building insulation envelope The product can contribute to satisfying this Standard, with reference to clauses
		$6.2.1^{(1)}$, $6.2.3^{(1)}$, $6.2.6^{(1)}$, $6.2.8^{(1)}$, $6.2.9^{(1)}$ $6.2.10^{(1)}$ and $6.2.12^{(1)}$; however, compensating fabric measures may be required. See section 6 of this Certificate.
Standard:	7.1(a)(b)	Statement of sustainability
Comment:		The product can contribute to satisfying the relevant requirements of Regulation 9, Standards 1 to 6, and therefore will contribute to a construction meeting the bronze
		level of sustainability as defined in this Standard. See section 6 of this Certificate.
Regulation:	12	Building standards – conversions
Comment:		All comments made in relation to the product under Regulation 9, Standards 1 to 6,
		also apply to this Regulation, with reference to clause 0.12.1 ⁽¹⁾ and Schedule 6 ⁽¹⁾ .
		(1) Technical Handbook (Domestic).
135		

	The Buildi	ng Regulations (Northern Ireland) 2012 (as amended)
Regulation: Comment:	23(1)(a)(i) (iii)(b)(i)(ii)	Fitness of materials and workmanship The product is acceptable. See sections 8 and 9 of this Certificate.
Regulation: Comment:	23(2)	Fitness of materials and workmanship The product is restricted by this Regulation. See section 2 of this Certificate.
Regulation: Comment:	35(4)	Internal fire spread – structure The product can contribute to satisfying this Regulation. See section 2 of this Certificate.
Regulation: Comment:	36(a)	External fire spread The product is restricted by this Regulation in some cases. See section 2 of this Certificate.
Regulation: Comment:	39(a)(i)	Conservation measures The product can contribute to satisfying these Regulations; however, compensating fabric measures may be required. See section 6 of this Certificate.

BBA 23/7060 PS1 Issue 1 Page 3 of 14

Regulation: 40(2) Target carbon dioxide emission rate Regulation: 43(1)(2) Renovation of thermal elements

Regulation: 43(b) Nearly zero-energy requirements for new buildings

Comment: The product can contribute to satisfying these Regulations; however, compensating

fabric/services measures may be required. See section 6 of this Certificate.

Additional information

NHBC Standards 2023

In the opinion of the BBA, IndiTherm for timber frame constructions, if installed, used and maintained in accordance with this Certificate, can satisfy or contribute to satisfying the relevant requirements in relation to *NHBC Standards*, Chapter 6.2 *External timber framed walls*.

Fulfilment of Requirements

The BBA has judged IndiTherm for timber frame constructions to be satisfactory for use as described in this Certificate. The product has been assessed as a hemp fibre insulation for use as thermal insulation in new and existing conventional timber frame walls, in domestic buildings with a timber cladding or masonry outer leaf.

ASSESSMENT

Product description and intended use

The Certificate holder provided the following description for the product under assessment. IndiTherm for timber frame constructions consists of a flexible thermal insulation batt made from UK crops.

The product has the nominal characteristics given in Table 1.

Table 1 Nominal characteristics		
Characteristic (unit)	Value	
Length (mm)	1200	
Width (mm)	370, 440, 570	
Thickness (mm)	30, 50, 70	
Edge profile	Square	
Colour	Beige	
Nominal density	45 kg·m⁻³	

Product assessment – key factors

The product was assessed for the following key factors, and the outcome of the assessments is shown below. Conclusions relating to the Building Regulations apply to the whole of the UK unless otherwise stated.

1 Mechanical resistance and stability

Not applicable.

2 Safety in case of fire

Data were assessed for the following characteristics.

- 2.1 Reaction to fire
- 2.1.1 The product was tested for reaction to fire and the classification is given in Table 2.

BBA 23/7060 PS1 Issue 1 Page 4 of 14

Table 2 Reaction to fire classification			
Product assessed	Assessment method	Requirement	Result
IndiTherm flexible batt insulation	BS EN 13501-1 : 2018	Value achieved	E ⁽¹⁾

⁽¹⁾ System Laboratories UK, report no 466 issue B, 18 October 2023. Copies are available from the Certificate holder on request.

- 2.1.2 On the basis of data assessed, the product will be restricted in use under the documents supporting the national Building Regulations in some cases.
- 2.1.3 In England, Wales and Northern Ireland, the product must not be used on buildings with a storey 18 m or more in height. Additionally, in England, it must not be used on residential buildings with a storey more than 11 m in height.
- 2.1.4 In Scotland, the product must not be used on buildings that have a storey 11 m or more above ground level or within 1 m of a relevant boundary.
- 2.1.5 In England, Wales and Northern Ireland, the product is unrestricted in terms of proximity to a relevant boundary.
- 2.1.6 Designers must refer to the relevant national Building Regulations and guidance for detailed conditions of use, particularly in respect of requirements for substrate fire resistance, cavity closers and barriers, fire stopping of service penetrations and combustibility limitations for other materials and components used in the overall wall construction.

2.2 Resistance to fire

- 2.2.1 The product must be contained by a fire-resistant lining board manufactured in accordance with BS EN 520 : 2004, with joints fully sealed and supported by timber study or battens.
- 2.2.2 Where the product is incorporated in a wall construction where fire resistance is required by the documents supporting the national Building Regulations, the fire resistance should be confirmed by a suitably experienced and competent individual.

3 Hygiene, health and the environment

Data were assessed for the following characteristics.

3.1 Water vapour permeability

The product was tested for water vapour permeability and the result is given in Table 3.

Table 3 Water vapour resistivity			
Material	Assessment method	Declared value	Result
IndiTherm flexible batt insulation	BS EN 12086 : 2013	10 MN·s·g ⁻¹ ·m ⁻¹	Pass

3.2 Biological resistance

The product was tested for resistance to the growth of mould fungus and the result is given in Table 4.

Table 4 Resistance to the growth of mould fungus				
Material	Assessment method	Requirement	Result	
IndiTherm flexible batt	UKAD 040005-00-1201 : 2015, Annex B	Evaluation level ≤ 1	Pass	
insulation	and BS EN ISO 846 : 1997			
	(23°C and 95% RH for 4 weeks)			

4 Safety and accessibility in use

Not applicable.

BBA 23/7060 PS1 Issue 1 Page 5 of 14

5 Protection against noise

Not applicable.

6 Energy economy and heat retention

Data were assessed for the following characteristics.

6.1 Thermal conductivity

The product was tested for thermal conductivity and the result is given in Table 5.

Table 5 Thermal conductivity				
Product assessed	Assessment method	Requirement	Result	
IndiTherm flexible	UKAD 040005-00-1201 : 2015	Declared value (λ_D)	0.040 W·m ⁻¹ ·K ⁻¹	
batt insulation				

6.2 Conservation of fuel and power

6.2.1 Example U values are given in Table 6.

Table 6 Example U values — timber frame ⁽¹⁾		
U value (W·m ⁻² ·K ⁻¹) IndiTherm thickness (mm)		
0.13	(2)	
0.15	(2)	
0.17	(2)	
0.18	(2)	
0.21	(2)	
0.26	(2)	
0.30	70 + 70	

⁽¹⁾ Construction, external to internal: 102.5 mm brick (λ = 0.77 W·m⁻¹·K⁻¹), 50 mm clear, vented cavity, breather membrane, 9 mm OSB (oriented strand board) sheathing board (λ = 0.13 W·m⁻¹·K⁻¹), IndiTherm insulation bridged at 15% with 140 mm thick timber frame

- 6.2.2 The U value of completed wall constructions will depend on the insulation thickness, the timber frame fraction and the insulating value of the external and internal finishes.
- 6.2.3 The product can contribute towards a construction satisfying the national Building Regulations in respect of energy economy and heat retention.
- 6.2.4 For improved energy or carbon savings, designers must consider appropriate compensating fabric and/or services measures.

7 Sustainable use of natural resources

Not applicable.

8 Durability

- 8.1 The potential mechanisms for degradation and the known performance characteristics of the materials in the product were assessed.
- 8.2 The product was tested for dimensional stability and the result is given in Table 7.

BBA 23/7060 PS1 Issue 1 Page 6 of 14

 $^{(\}lambda = 0.13 \text{ W} \cdot \text{m}^{-1} \cdot \text{K}^{-1})$, AVCL and 15 mm plasterboard $(\lambda = 0.25 \text{ W} \cdot \text{m}^{-1} \cdot \text{K}^{-1})$.

⁽²⁾ See section 6.2.4.

Table 7 Dimensional stability				
Product assessed	Assessment method	Requirement	Result	
IndiTherm flexible batt	BS EN 1604 : 2013	Length, width and reduction in	Pass	
insulation	(70°C and 90% RH for 48 hours)	thickness ≤ 3 % change		

8.3 Service life

Under normal service conditions, the product will have a life equivalent to the structure in which it is incorporated, provided it is designed, installed and maintained in accordance with this Certificate and the Certificate holder's instructions.

PROCESS ASSESSMENT

Information provided by the Certificate holder was assessed for the following factors:

9 Design, installation, workmanship and maintenance

- 9.1 Design
- 9.1.1 The design process was assessed, and the following requirements apply in order to satisfy the performance assessed in this Certificate.
- 9.1.2 External framed cavity walls must be designed and constructed in accordance with the relevant recommendations of:
- BS 5250: 2021
 BS 8000-3: 2020
 BS EN 351-1: 2007
 BS EN 845-1: 2013
- BS EN 1995-1-1: 2004 and its UK National Annex
- BS EN 1996-1-1: 2005 and its UK National Annex
- BS EN 1996-1-2: 2005 and its UK National Annex
- BS EN 1996-2: 2006 and its UK National Annex
- BS EN 1996-3: 2006 and its UK National Annex.
- 9.1.3 This application requires an air and vapour control layer (AVCL) behind the internal fire-resistant lining board, which must be a minimum thickness of 0.125 mm (500 gauge) polyethylene.
- 9.1.4 Care must be taken in the overall design and construction of walls incorporating the product to ensure the provision of appropriate:
- cavity trays and damp-proof courses (DPC)
- cavity barriers and fire dampers
- resistance to the ingress of precipitation, moisture and dangerous gases from the ground
- resistance to sound transmission when flanking separating walls and floors.
- 9.1.5 It is essential that external masonry cavity walls are designed and constructed to incorporate the precautions in this Certificate to prevent moisture penetration.
- 9.1.6 Window and door opening reveals must be constructed incorporating a cavity barrier/closer/DPC, as required.
- 9.1.7 It is recommended that services which penetrate the dry lining (eg light switches, power outlets) are kept to a minimum to limit damage to the AVCL. In addition, to preserve the fire resistance of the wall, any penetrations must be enclosed in appropriate fire rated sealant, plasterboard, stone mineral wool or a suitably tested proprietary fire-rated system.

BBA 23/7060 PS1 Issue 1 Page 7 of 14

- 9.1.8 As with other insulation products, it may be necessary in some cases to de-rate electrical cables buried in insulation. BS 7671: 2018 recommends that where wiring is completely surrounded by insulation it may need to be derated to as low as half its free air-current-carrying capacity. Guidance must be sought from a qualified electrician.
- 9.1.9 The guidance given in the documents supporting the national Building Regulations must be followed when the product is installed in close proximity to certain pipes and/or heat-producing appliances.
- 9.1.10 Calculations of the thermal transmittance (U value) of a wall must be carried out in accordance with BS EN ISO 6946 : 2017 and BRE Report BR 443 : 2019.
- 9.1.11 Care must be taken in the overall design and construction of junctions with other elements and openings to minimise thermal bridges and air infiltration. Detailed guidance can be found in the documents supporting the national Building Regulations.

Interstitial condensation

- 9.1.12 Walls will adequately limit the risk of interstitial condensation when they are designed and constructed in accordance with BS 5250 : 2021.
- 9.1.13 If the product is to be used in the external wall of rooms expected to have high humidity, care must be taken to provide adequate permanent ventilation to avoid possible problems from the formation of interstitial condensation.

Surface condensation

- 9.1.14 In England and Wales, walls will adequately limit the risk of surface condensation when the thermal transmittance (U value) does not exceed 0.7 W·m $^{-2}$ ·K $^{-1}$ at any point, and the junctions with other elements are designed in accordance with the guidance referred to in section 9.1.13 of this Certificate.
- 9.1.15 For buildings in Scotland, wall constructions will be acceptable when the thermal transmittance (U value) does not exceed 1.2 W·m $^{-2}$ ·K $^{-1}$ at any point, and the junctions with other elements are designed in accordance with the guidance referred to in BS 5250 : 2021. Further guidance may be obtained from BRE Report BR 262 : 2002 and section 9.1.12 of this Certificate.

9.2 Installation

- 9.2.1 Installation instructions provided by the Certificate holder were assessed and judged to be appropriate and adequate.
- 9.2.2 Installation must be carried out in accordance with this Certificate and the Certificate holder's instructions. A summary of instructions and guidance is provided in Annex A of this Certificate.
- 9.2.3 Existing constructions must be in a good state of repair, with no evidence of rain penetration or damp. Defects must be made good prior to installation.
- 9.2.4 Any mould or fungal growth found to be present must be treated.
- 9.2.5 Installation must not be carried out until the moisture content of any timber is less than 20% by mass.
- 9.2.6 The installer must wear appropriate personal protective equipment when installing overhead or in closed spaces with poor ventilation.
- 9.2.7 In all situations, it is particularly important to ensure during installation that:
- cavity trays are used with appropriate stop ends and weep holes at lintel level
- cavity battens are used during construction to prevent bridging by mortar droppings
- wall ties are installed correctly and are thoroughly clean
- excess mortar is cleaned from the cavity face of the leading leaf and any debris removed from the cavity
- the DPC at ground level does not project into the cavity as it can form a trap for mortar bridging
- raked or recessed mortar joints are avoided in very severe exposure areas.

BBA 23/7060 PS1 Issue 1 Page 8 of 14

9.2.8 Where multiple layers of batts are required to make up the thicknesses needed to meet specific U value requirements (see Table 6), joints must be offset by a minimum of 100 mm.

9.3 Workmanship

Practicability of installation was assessed by the BBA on the basis of the Certificate holder's information. To achieve the performance described in this Certificate, installation of the product must be carried out by a competent general builder, or a contractor, experienced with this type of product.

9.4 Maintenance and repair

Once installed, provided that the product is protected and the outer leaf is maintained in a weathertight condition, maintenance is not required.

10 Manufacture

- 10.1 The production processes for the product have been assessed, and provide assurance that the quality controls are satisfactory according to the following factors:
- 10.1.1 The manufacturer has provided documented information on the materials, processes, testing and control factors.
- 10.1.2 The quality control operated over batches of incoming materials has been assessed and deemed appropriate and adequate.
- 10.1.3 The quality control procedures and product testing to be undertaken have been assessed and deemed appropriate and adequate.
- 10.1.4 The process for management of non-conformities has been assessed and deemed appropriate and adequate.
- 10.1.5 An audit of each production location was undertaken, and it was confirmed that the production process was in accordance with the documented process, and that equipment has been properly tested and calibrated.
- † 10.2 The BBA has undertaken to review the above measures on a regular basis through a surveillance process, to verify that the specifications and quality control operated by the manufacturer are being maintained.

11 Delivery and site handling

- 11.1 The Certificate holder stated that the product is delivered to site shrink-wrapped in polythene packs containing a label with the product description and characteristics, the manufacturer's name, and the BBA logo incorporating the number of this Certificate.
- 11.2 Delivery and site handing must be performed in accordance with the Certificate holder's instructions and this Certificate, including:
- 11.2.1 Where possible, packs should be stored inside. If stored outside, the product must be raised above ground level out of contact with ground moisture and protected from rain.
- 11.2.2 Packs are to be stacked on pallets on their sides when shipping and storing to avoid compression of the batt thicknesses. Pallets of products must not be stacked.
- 11.2.3 The product must not be exposed to naked flame or other ignition sources. Care must be taken to avoid contact with solvents and with materials containing volatile organic compounds. If damaged, the product must be discarded.

BBA 23/7060 PS1 Issue 1 Page 9 of 14

ANNEX A – SUPPLEMENTARY INFORMATION †

Supporting information in this Annex is relevant to the product but has not formed part of the material assessed for the Certificate.

<u>Construction (Design and Management) Regulations 2015</u> Construction (Design and Management) Regulations (Northern Ireland) 2016

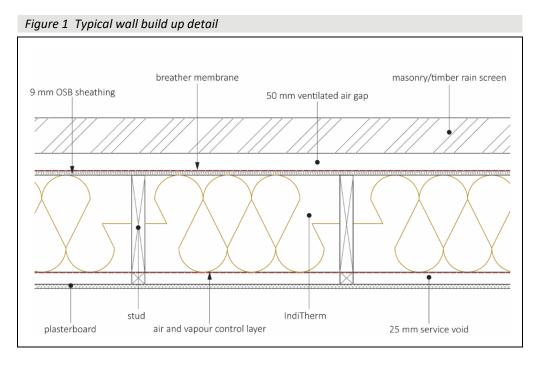
Information in this Certificate may assist the client, designer (including Principal Designer) and contractor (including Principal Contractor) to address their obligations under these Regulations.

UKCA marking

The Certificate holder has taken the responsibility of UKCA marking the product in accordance with UKAD 040005-00-1201: 2015.

Additional information on installation

- A.1 Installation must be in accordance with the Certificate holder's instructions and this Certificate.
- A.2 The batts are light to handle and can be cut easily with a 'wavy-bladed' insulation handsaw. For large volume work, a straight-knife textile bandsaw may be used.
- A.3 The product is self-supporting by friction fitting between timber studs.
- A.4 When cutting the product to size, an OSB board may be used as a cutting surface to provide grip; a pre-cut slit in the middle of the board as a saw guide is useful.
- A.5 For cutting narrow strips off, it can be helpful to place a piece of OSB board on top to compress slightly and use as a saw guide.
- A.6 The product should be cut to fit tightly between the timber studding and positioned against the inner face of the sheathing board. Typical installation details are shown in Figures 1 to 4.



BBA 23/7060 PS1 Issue 1 Page 10 of 14

Figure 2 Wall to suspended floor junction detail

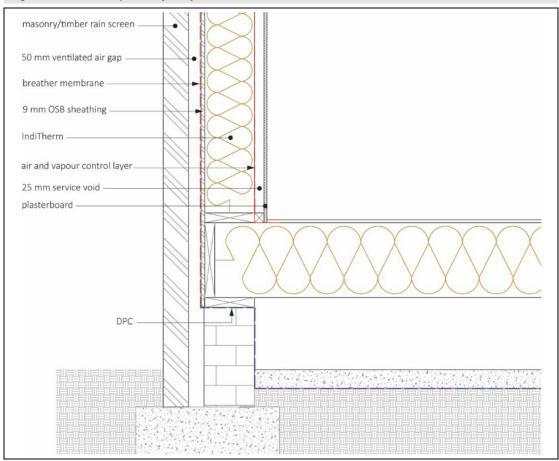
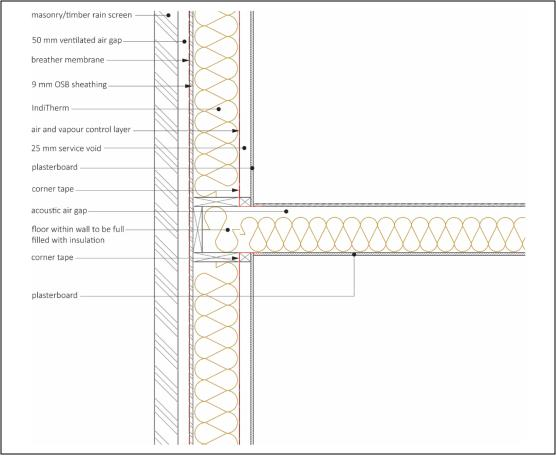



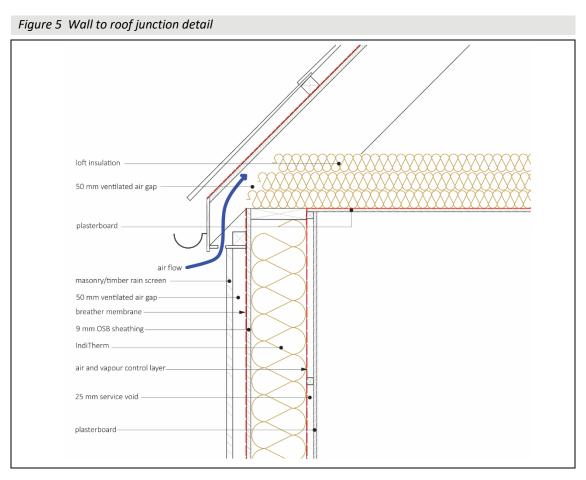
Figure 3 Wall to intermediate floor junction detail



BBA 23/7060 PS1 Issue 1 Page 11 of 14



- A.7 Plasterboard can either be directly fixed to the timber studwork over an AVCL with appropriate fixings as per the plasterboard manufacturer's specification, or a timber batten can be applied beforehand to create a service cavity for cables and pipework.
- A.8 Wall insulation should extend all the way to under the wall head, with no gaps.
- A.9 Care should be taken to ensure the 50 mm ventilated gap allows continuous airflow and is not blocked (see Figure 5).



BBA 23/7060 PS1 Issue 1 Page 12 of 14

Bibliography

BRE Report BR 262: 2002 Thermal insulation: avoiding risks

BRE Report BR 443: 2019 Conventions for U-value calculations

BS 5250: 2021 Management of moisture in buildings — Code of practice

BS 7671: 2018 + A2: 2022 Requirements for Electrical Installations — IET Wiring Regulations

BS 8000-3 : 2020 Workmanship on Building Sites — Code of Practice for Masonry

BS EN 351-1 : 2007 Durability of wood and wood-based products — Preservative-treated solid wood — Classification of preservative penetration and retention

BS EN 520 : 2004 + A1 : 2009 Gypsum plasterboards — Definitions, requirements and test methods

BS EN 845-1: 2013 Specification for ancillary components for masonry — Wall ties, tension straps, hangers and brackets

BS EN 1604 : 2013 Thermal insulating products for building applications — Determination of dimensional stability under specified temperature and humidity conditions

BS EN 1995-1-1:2004 + A2:2014 Eurocode 5:Design of timber structures — General — Common rules and rules for buildings

NA to BS EN 1995-1-1 : 2004 + A1 : 2008 UK National Annex to Eurocode 5 : Design of timber structures — General — Common rules and rules for buildings

BS EN 1996-1-1 : 2005 Eurocode 6 : Design of masonry structures — General rules for reinforced and unreinforced masonry structures

NA to BS EN 1996-1-1 : 2005 + A1 : 2012 UK National Annex to Eurocode 6 : Design of masonry structures — General rules for reinforced and unreinforced masonry structures

BS EN 1996-1-2 : 2005 Eurocode 6 : Design of masonry structures — General rules — Structural fire design NA to BS EN 1996-1-2 : 2005 UK National Annex to Eurocode 6: Design of masonry structures — General rules — Structural fire design

BS EN 1996-2 : 2006 Eurocode 6 : Design of masonry structures — Design considerations, selection of materials and execution of masonry

NA to BS EN 1996-2 : 2006 UK National Annex to Eurocode 6: Design of masonry structures — Design considerations, selection of materials and execution of masonry

BS EN 1996-3 : 2006 Eurocode 6 : Design of masonry structures : Simplified calculation methods for unreinforced masonry structures

NA to BS EN 1996-3 : 2006 UK National Annex to Eurocode 6: Design of masonry structures — Simplified calculation methods for unreinforced masonry structures

 $BS\ EN\ 12086: 2013\ Thermal\ insulating\ products\ for\ building\ applications\ -- \ Determination\ of\ water\ vapour\ transmission\ properties$

BS EN 13501-1 : 2018 Fire classification of construction products and building elements — Classification using data from reaction to fire tests

BS EN ISO 846: 1997 Plastics — Evaluation of the action of microorganisms

BS EN ISO 6946 : 2017 Building components and building elements — Thermal resistance and thermal transmittance — Calculation method

UKAD 040005-00-1201 : 2015 Factory-made thermal and/or acoustic insulation products made of vegetable or animal fibres

BBA 23/7060 PS1 Issue 1 Page 13 of 14

Conditions of Certificate

Conditions

- 1 This Certificate:
- relates only to the product that is named and described on the front page
- is issued only to the company, firm, organisation or person named on the front page no other company, firm, organisation or person may hold or claim that this Certificate has been issued to them
- is valid only within the UK
- has to be read, considered and used as a whole document it may be misleading and will be incomplete to be selective
- is copyright of the BBA
- is subject to English Law.
- 2 Publications, documents, specifications, legislation, regulations, standards and the like referenced in this Certificate are those that were current and/or deemed relevant by the BBA at the date of issue or reissue of this Certificate.
- 3 This Certificate will be displayed on the BBA website, and the Certificate Holder is entitled to use the Certificate and Certificate logo, provided that the product and its manufacture and/or fabrication, including all related and relevant parts and processes thereof:
- are maintained at or above the levels which have been assessed and found to be satisfactory by the BBA
- continue to be checked as and when deemed appropriate by the BBA under arrangements that it will determine
- are reviewed by the BBA as and when it considers appropriate.
- 4 The BBA has used due skill, care and diligence in preparing this Certificate, but no warranty is provided.
- 5 In issuing this Certificate the BBA is not responsible and is excluded from any liability to any company, firm, organisation or person, for any matters arising directly or indirectly from:
- the presence or absence of any patent, intellectual property or similar rights subsisting in the product or any other product
- the right of the Certificate holder to manufacture, supply, install, maintain or market the product
- actual installations of the product, including their nature, design, methods, performance, workmanship and maintenance
- any works and constructions in which the product is installed, including their nature, design, methods, performance, workmanship and maintenance
- any loss or damage, including personal injury, howsoever caused by the product, including its manufacture, supply, installation, use, maintenance and removal
- any claims by the manufacturer relating to UKCA marking and CE marking.

6 Any information relating to the manufacture, supply, installation, use, maintenance and removal of this product which is contained or referred to in this Certificate is the minimum required to be met when the product is manufactured, supplied, installed, used, maintained and removed. It does not purport in any way to restate the requirements of the Health and Safety at Work etc. Act 1974, or of any other statutory, common law or other duty which may exist at the date of issue or reissue of this Certificate; nor is conformity with such information to be taken as satisfying the requirements of the 1974 Act or of any statutory, common law or other duty of care.